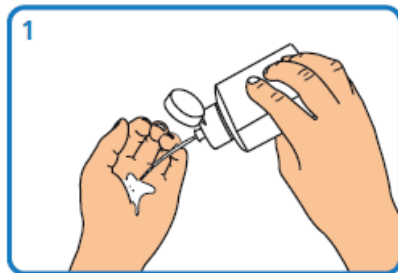


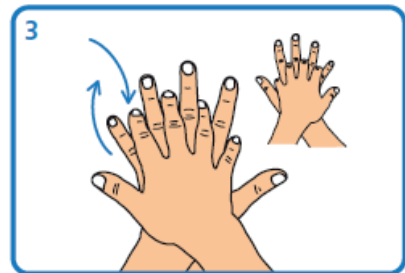
Alcohol handrub hand hygiene technique – for visibly clean hands



1
Apply a small amount (about 3 ml) of the product in a cupped hand



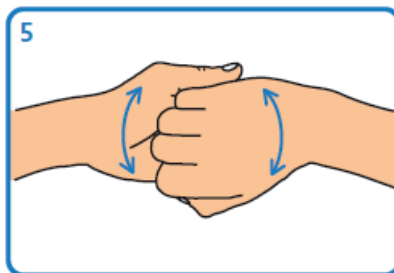
2
Rub hands together palm to palm, spreading the handrub over the hands



3
Rub back of each hand with palm of other hand with fingers interlaced



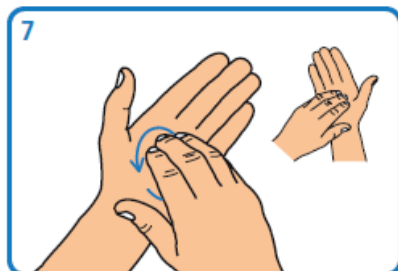
4
Rub palm to palm with fingers interlaced



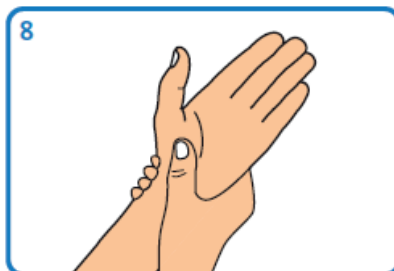
5
Rub back of fingers to opposing palms with fingers interlocked



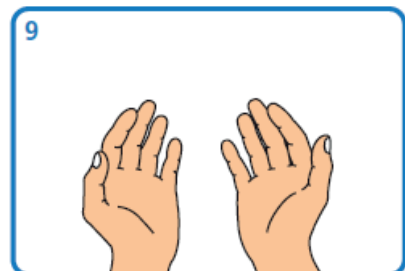
6
Rub each thumb clasped in opposite hand using a rotational movement



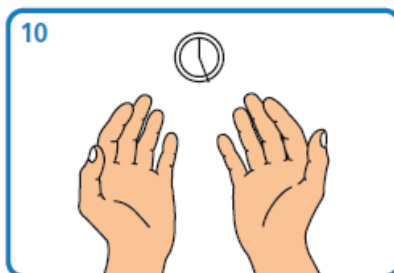
7
Rub tips of fingers in opposite palm in a circular motion



8
Rub each wrist with opposite hand



9
Wait until product has evaporated and hands are dry (do not use paper towels)



10
The process should take 15–30 seconds