


Product Information

## Envelopes - choosing what's right for you

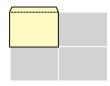
Envelopes carry your company's image as well as your letters and documents, so choosing what's right for you and your company is vital. Choose from the selection below, selecting a size and style to suit your individual needs.

## **Envelope Sizes**

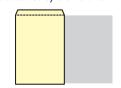
The most popular sizes of envelope (C5, C4 and DL) are clearly indicated in the product tables by a blue tint.



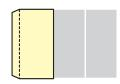
C4 size 324x229mm (12¾"x9") envelopes hold an A4 sheet unfolded



C6 size 114x162mm (4½"x6¾") envelopes hold an A4 sheet folded twice or an A5 sheet folded once



C5 size 229x162mm (9"x6¾") envelopes hold an A4 sheet folded once or an A5 sheet unfolded



DL size I I 0x220mm (4/4"x8%") envelopes hold an A4 sheet folded twice or an A5 sheet folded once

## Envelope Styles



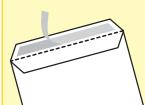




**Envelope Size Conversion Table** 

Size Metric (mm)   Size: Imperial		Size Metric (mm)	Size: Imperial	
98×67	36/7"x2 <sup>2</sup> /3"	292×241	11½"x9½"	
102×76	4"x3"	305×127	12"x5"	
110×220	DL 41/3"x82/3"	305×254	12"x10"	
114x162	C6 4½"x6¾"	318×267	12½"x10½"	
124x89	47/8"x31/2"	324×229	C4 12¾"x9"	
152×102	6"x4"	330×279	13"x11"	
190×127	7½"x5"	356×229	14"x9"	
190×140	7½"x5½"	356×133	14"x5¼"	
229×102	9"x4"	381×254	15"×10"	
229×162	C5 9"x63/4"	381×152	15"x6"	
235×121	91/4"x43/4"	394×318	15½"x12½"	
241×165	9½"x6½"	406×305	16"x12"	
241x178	9½"x7"	444×368	17½"x14½"	
254×178	10"x7"	457×324	C3 18"x12¾"	
270×216	105%"\x81%"			

## **Sealing Options**

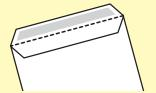


Peel & Seal (P&S)
The speedy way to seal
envelopes. Simply peel away
the release tape from the
envelope flap to reveal a thick
layer of adhesive which seals
instantly with a strong bond.
Seal strength does not weaken
with age.



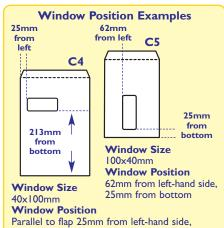
Press Seal (PS)
Press the two layers of adhesive (one on each flap) together to form an instantly strong bond. Seal strength weakens after a six month period.
For peace of mind security

For peace of mind security slits are often added to clearly identify whether an envelope has been opened.



Gummed Seal (G)
Moisten the layer of adhesive
along the envelope flap and
close

Twin Gummed (TG)
Double the amount of adhesive for a stronger seal.



213mm from bottom

All window position measurements ar

All window position measurements are expressed looking at the envelope with flap at the top.

BRAND	PAPER TYPE & WEIGHT	RECYCLED CONTENT	SEALING OPTIONS	SUITABILITY & SUGGESTED USE	PAGE NO.
Plus Fabric Prestige	White 110-120gsm	No	Gummed, Press Seal Peel & Seal	Letterhead correspondence, prestigious mailings	375
New Guardian Heavyweight	Manilla 125gsm	No	Twin Gummed Press Seal, Peel & Seal	Heavy important mailings, prestigious mailings of bulky items, booklets	376
5 Star™	White 100gsm	No	Peel & Seal	Letterhead correspondence, prestigious mailings	377
5 Star™	White 80-90gsm	No	Gummed Press Seal	General mailing of I-3 sheets	377
5 Star™	Manilla 80-115gsm	Yes	Gummed Press Seal	General mailings	377
New Guardian Mediumweight	Manilla 90gsm	No	Gummed Press Seal	Mailings of 3-15 sheets	378
Plus Fabric Lightweight	White 80-90gsm	Yes	Press Seal	General mailing of 1-3 sheets	378
New Guardian Lightweight	Manilla 80gsm	Yes	Gummed Press Seal	Bills, receipts, basic mailings of 1-3 sheets	378

All envelopes are compatible with Litho, Inkjet and Bubble Jet printers. Only non-Press Seal envelopes are compatible with Laser printers.

The heat process in laser printing is not suitable for press seal latex gum.