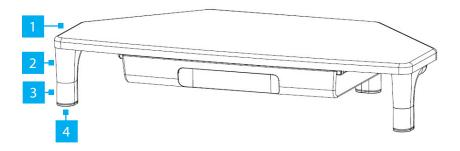


## **Corner Monitor Stand**

# **Product Diagram (MONSTNDCORNR)**



Component		Function
1	Platform	• Used to support a <b>Monitor</b> .
2	Legs (x 4)	Used to support the weight of a <b>Monitor</b> .
3	Extenders (x 4)	(Optional) Used to extend the height of the Monitor Stand.
4	Rubber Feet (x 4)	Used to prevent the <b>Monitor Stand</b> from scratching the surface that the <b>Monitor Stand</b> sits on.

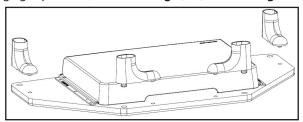
# Requirements

For the latest requirements, please visit www.startech.com/MONSTNDCORNR.

## Installation

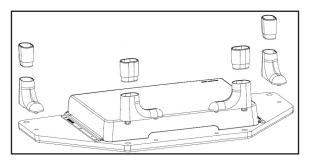
- 1. Turn the **Platform** upside down, with the **Leg Holes** facing up.
- 2. Align the **Legs** (x 4) with the **Legs Holes** on the **Platform**.

3. While applying light pressure, insert the **Legs** (x 4) into the **Leg Holes**.



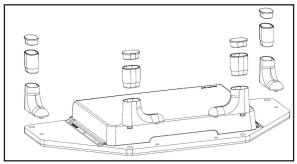
Inserting the Legs into the Platform

4. (Optional) If you need extra height you can use the **Extenders** (x 4). Insert the **Extenders** (x 4) into the **Holes** on the **Legs**.



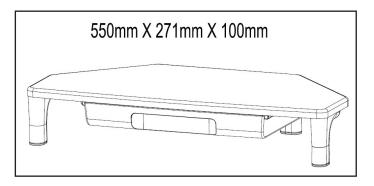
Inserting the Extenders into the Legs

5. Insert the **Rubber Feet** (x 4) into the ends of the **Legs** (x 4).



Inserting the Rubber Feet into the Legs

### **Dimensions**



#### Use of Trademarks, Registered Trademarks, and other Protected Names and Symbols

This manual may make reference to trademarks, registered trademarks, and other protected names and/or symbols of thirdparty companies not related in any way to StarTech.com. Where they occur these references are for illustrative purposes only and do not represent an endorsement of a product or service by StarTech.com, or an endorsement of the product(s) to which this manual applies by the third-party company in question. StarTech.com hereby acknowledges that all trademarks, registered trademarks, service marks, and other protected names and/or symbols contained in this manual and related documents are the property of their respective holders.

#### **Warranty Information**

This product is backed by a five-year warranty.

For further information on product warranty terms and conditions, please refer to www.startech.com/warranty. **Limitation of Liability** 

In no event shall the liability of StarTech.com Ltd. and StarTech.com USA LLP (or their officers, directors, employees or agents) for any damages (whether direct or indirect, special, punitive, incidental, consequential, or otherwise), loss of profits, loss of business, or any pecuniary loss, arising out of or related to the use of the product exceed the actual price paid for the product. Some states do not allow the exclusion or limitation of incidental or consequential damages. If such laws apply, the limitations or exclusions contained in this statement may not apply to you.

#### 45 Artisans Cres London, Ontario N5V 5E9

StarTech.com Ltd. StarTech.com Ltd. FR: startech.com/fr 2500 Creekside Parkwy Lockbourne, Ohio Canada 43137 U.S.A.

Unit B, Pinnacle 15 Gowerton Rd, Brackmills Northampton NN4 7BW United Kingdom

DE: startech.com/de ES: startech.com/es NL: startech.com/nl IT: startech.com/it JP: startech.com/jp